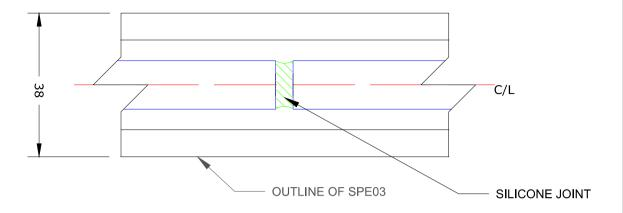
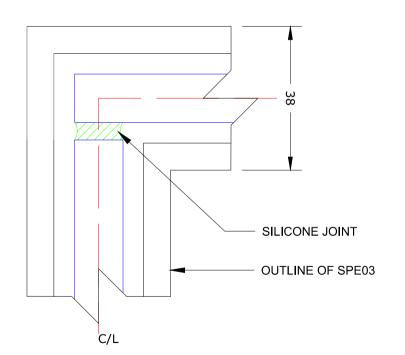
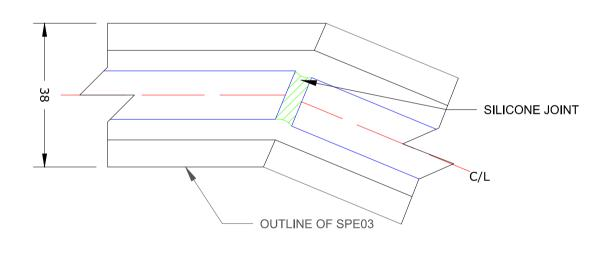
## MODULE WIDTH 300 MIN 1200 MAX







intelligent space

SYSTEM: **POLAR EVOLVE** 

LAYOUT JUNCTION ASHURST,BROADLANDS BUSINESS CAMPUS, LANGHURST WOOD ROAD, HORSHAM, WEST SUSSEX, RH12-4QP

www.komfort.com

JUNCTION DESCRIPTION: SILICONE JOINT SG LAYOUT JUNCTION. FOR STRAIGHT / 90 DEG / 135 DEG.

JUNCTION CATEGORY:

DRAWING NO:

PE\_SG\_LT\_03

SCALE: NTS

ISSUE NO:

KEY COMPONENTS:

SILICONE JOINT

20/05/16

ALL DIMENSIONS ARE NOMINAL & IN mm